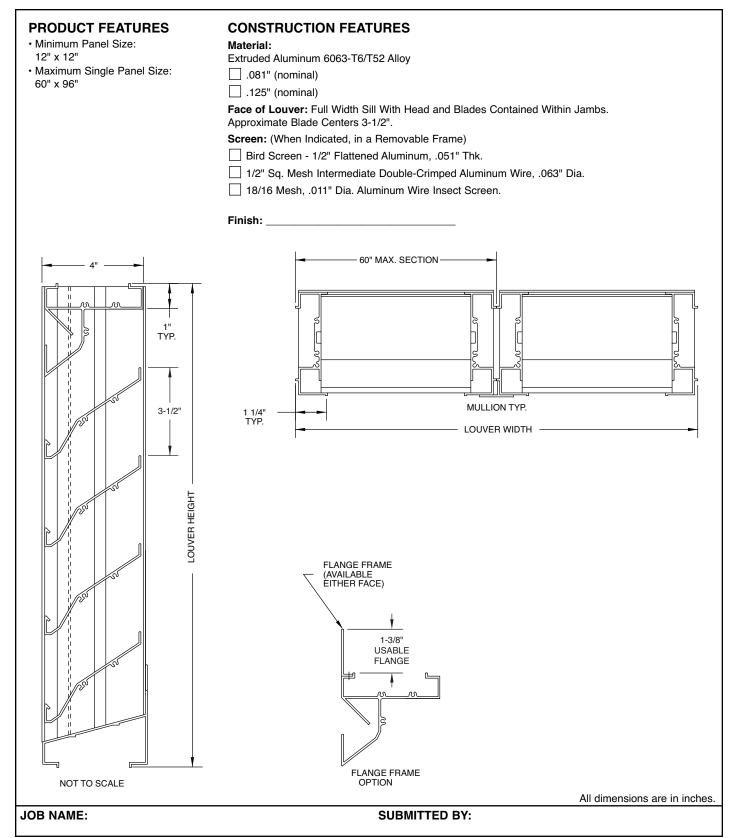


Model **SL40D-M**4" **DEEP EXTRUDED**ALUMINUM LOUVER
37° DRAIN BLADE
STATIONARY CHANNEL TYPE

www.anemostat-hvac.com





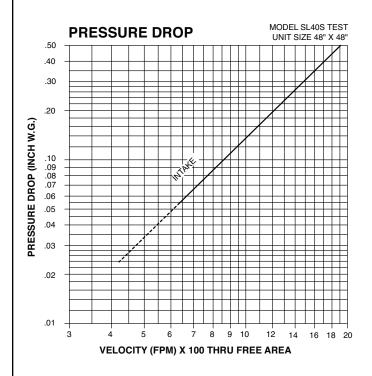
Model **SL40D-M** 4" DEEP EXTRUDED **ALUMINUM LOUVER** 37° DRAIN BLADE STATIONARY CHANNEL TYPE

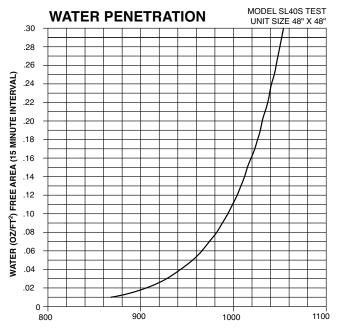
## **PERFORMANCE DATA**

EXCELLENT WEATHER PROTECTION WITH LITTLE PRESSURE LOSS.

TESTS OF A 48" X 48" SAMPLE BY AN \*AMCA ACCREDITED LABORATORY ACCORDING TO AMCA STANDARD 500 SHOWS LOW WATER PENETRATION. TESTS SHOW LESS THAN .02 OZ. PER SQ. FT. WATER PENETRATION AT 905 FPM (FREE AREA VELOCITY) WITH LESS THAN .12" W.G. PRESSURE DROP (MITAKE).

RATINGS DO NOT INCLUDE THE EFFECT OF BIRDSCREEN.





**VELOCITY (FPM) THRU FREE AREA** 868 (FPM) BEGINNING OF WATER PENETRATION

## FREE AREA (SQ. FT.)

## **WIDTH**

		12"	18"	24"	30"	36"	42"	48"	54"	60"
неісні	12"	.33	.53	.74	.95	1.16	1.36	1.57	1.77	1.98
	24"	.80	1.30	1.81	2.31	2.82	3.32	3.82	4.33	4.83
	36"	1.26	2.05	2.84	3.64	4.43	5.23	6.02	6.81	7.61
	48"	1.84	3.00	4.16	5.32	6.48	7.64	9.07	9.97	11.13
	60"	2.25	3.68	5.10	6.52	7.95	9.37	10.79	12.21	13.64
	72"	2.83	4.62	6.41	8.20	9.99	11.78	13.57	15.36	17.15
	84"	3.29	5.37	7.45	9.53	11.61	13.69	15.77	17.85	19.93
	96"	3.82	6.23	8.64	11.05	13.47	15.88	18.29	20.70	23.11
	96"	3.82	6.23	8.64	11.05	13.47	15.88	18.29	20.70	23.





Anemostat certifies that the performance data shown has been determined by test in accordance with applicable AMCA standards.

All dimensions are in inches.

JOB NAME: **SUBMITTED BY:**