MODEL

☐ SS1C - STAINLESS STEEL SINGLE

DEFLECTION CURVED,

ADJUSTABLE BLADES



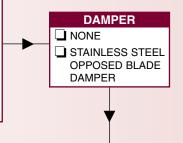
SURFACE MOUNTED
WITH BORDER SCREW HOLES


☐ LAY-IN, NO SCREW HOLES

NECK W X H MUST BE ORDERED

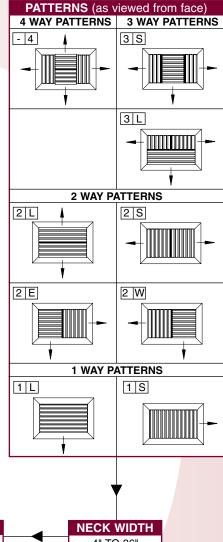
AS FOLLOWS:

MODULE SIZE	NOM NECK SIZE
12 X 12	10 X 10
12 X 24	10 X 22
24 X 24	22 X 22





Pattern 2S Shown





- ☐ ARCTIC WHITE
- ☐ OPTIONAL ANEMOSTAT COLORS
- ☐ CUSTOM COLOR MATCH
- ☐ #4 SATIN POLISH

