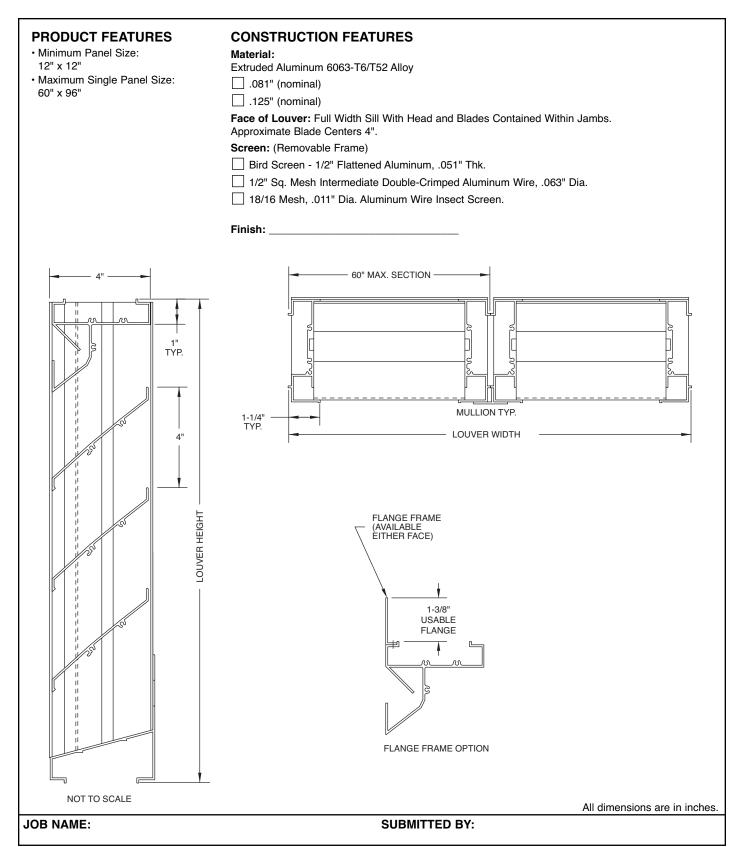


Model **SL40S**4" **DEEP EXTRUDED ALUMINUM LOUVER**45° STRAIGHT BLADE
STATIONARY-CHANNEL TYPE

www.anemostat-hvac.com





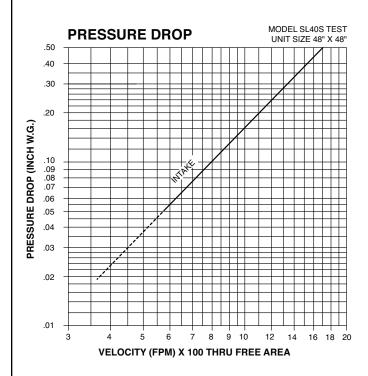
Model **SL40S**4" **DEEP EXTRUDED ALUMINUM LOUVER**45° STRAIGHT BLADE
STATIONARY-CHANNEL TYPE

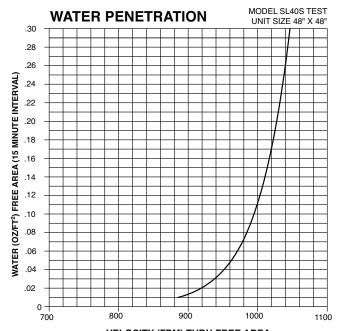
PERFORMANCE DATA

EXCELLENT WEATHER PROTECTION WITH LITTLE PRESSURE LOSS.

TESTS OF A 48" X 48" SAMPLE ACCORDING TO AMCA STANDARD 500-L SHOWS LOW WATER PENETRATION. TESTS SHOW LESS THAN .02 OZ. PER SQ. FT. WATER PENETRATION AT 920 FPM (FREE AREA VELOCITY) WITH LESS THAN .14" W.G. PRESSURE DROP (INTAKE).

RATINGS DO NOT INCLUDE THE EFFECT OF BIRDSCREEN.





VELOCITY (FPM) THRU FREE AREA 886 (FPM) BEGINNING OF WATER PENETRATION

FREE AREA (SQ. FT.)

WIDTH

		12"	18"	24"	30"	36"	42"	48"	54"	60"
ובסופר	12"	.31	.50	.70	.89	1.09	1.28	1.48	1.67	1.87
	24"	.82	1.34	1.86	2.38	2.90	3.42	3.94	4.46	4.98
	36"	1.34	2.18	3.03	3.87	4.71	5.56	6.40	7.25	8.09
	48"	1.85	3.02	4.19	5.36	6.53	7.70	9.09	10.04	11.20
	60"	2.37	3.86	5.35	6.85	8.34	9.84	11.33	12.82	14.32
	72"	2.88	4.70	6.52	8.34	10.16	11.97	13.79	15.61	17.43
	84"	3.39	5.54	7.68	9.83	11.97	14.11	16.26	18.40	20.54
	96"	3.91	6.38	8.85	11.31	13.78	16.25	18.72	21.19	23.66





Anemostat certifies that the performance data shown has been determined by test in accordance with applicable AMCA standards.

All dimensions are in inches.

JOB NAME: SUBMITTED BY: