APPLICATION

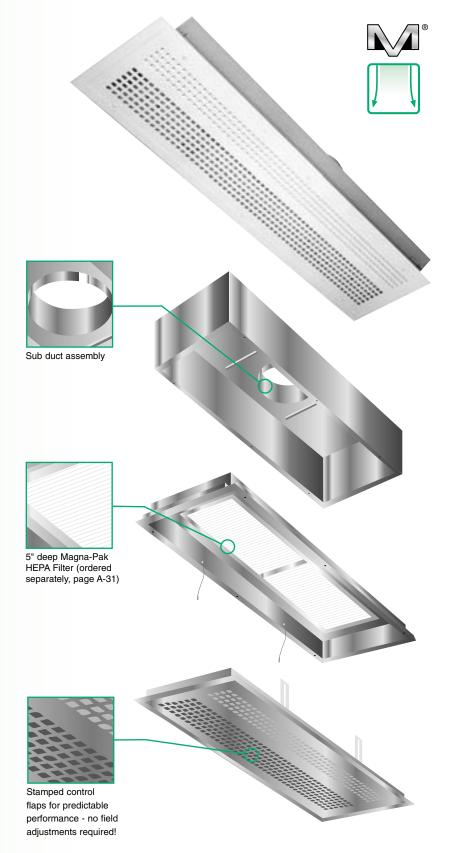
- Perimeter air curtain diffuser used in AORTA systems where "room-side replaceable" HEPA or ULPA filters are required.
- · Superior filter design maximizes efficiency and minimizes pressure loss - each Magna-Pak filter is dynamically tested at the factory and labeled with the results.
- Effectively isolates internal critical work envelope from contaminants
- Invisible perimeter barrier creates a "space within

PANEL FEATURES

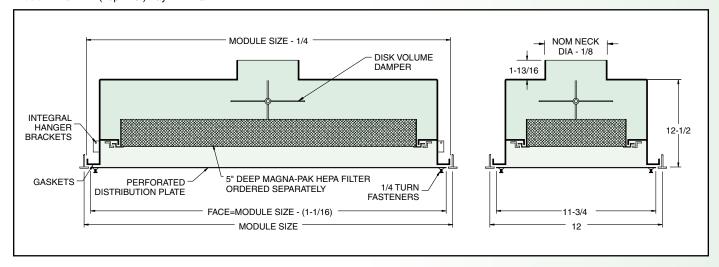
- Perimeter diffuser establishes an outward air curtain between a 5°-15° discharge angle
- · Fixed pattern created by stamped control flaps for predictable performance - outperforms slot configurations for directional control
- Filter interface includes knife edge into filter gel seals for zero leak performance
- DOP, pressure ports, and an aerosol injection tube system simplify field verification and
- 4 capacity ranges available for extreme design flexibility - system 31, 42, 53, and 64
- Dual chamber design means stable performance regardless of inlet condition or damper position.
- · Balancing damper adjustable through hole with removable plug (top inlet location only)
- Removable face via 1/4 turn fasteners for cleaning
- Face is hinged and swings down 90° for easy cleaning. Safety cables prevent face from accidentally swinging down.
- Top or side inlet location
- Closed cell gasket prevents leakage around face
- Available for lay-in T-bar or hard surface ceiling systems

PANEL OPTIONS

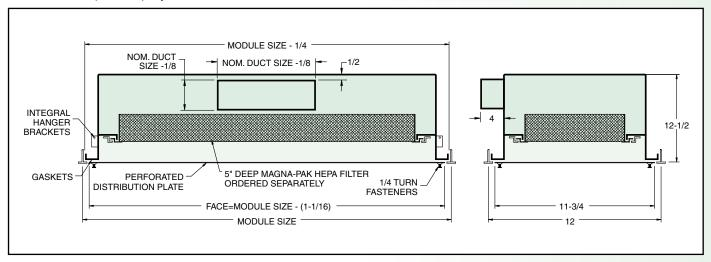
- Light Alert Filter Monitoring System (page A-31)
- · Magna-Pak HEPA filters with anodized aluminum framing to precisely fit the MVCF unit (Magna-Pak filters - see page A-31, ordered separately)
- Steel, aluminum, or stainless steel construction
- · White, baked epoxy finish, satin polish (stainless
- Aluminum anodized options, contact factory



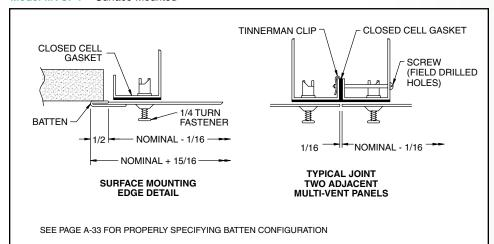
Model MVCF-T - (Top Inlet) Lay-In T-Bar

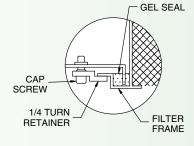


Model MVCF-T - (Side Inlet) Lay-In T-Bar



Model MVCF-P - Surface Mounted





FILTER GEL SEAL EDGE DETAIL

MVCF DIMENSIONS		
Nom. Length	Top Inlet	Side Inlet
	Max Size	Nom. Duct Size
24	9" DIA	
36		12 x 6
48		18 x 6
60		24 x 6
72		